Department of Consumer Affairs

Bureau of

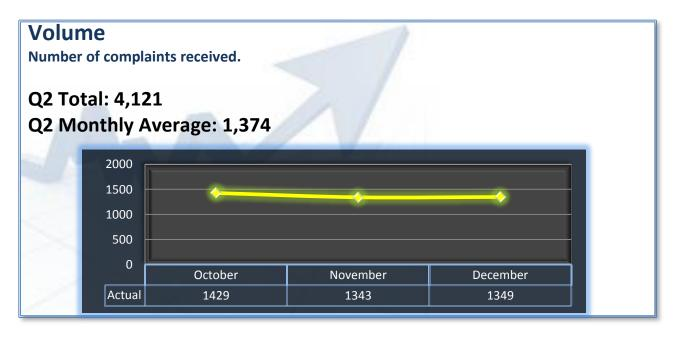
Automotive Repair

Performance Measures

Q2 Report (October - December 2011)

To ensure stakeholders can review the Bureau's progress toward meeting its enforcement goals and targets, we have developed a transparent system of performance measurement.

These measures will be posted publicly on a quarterly basis.



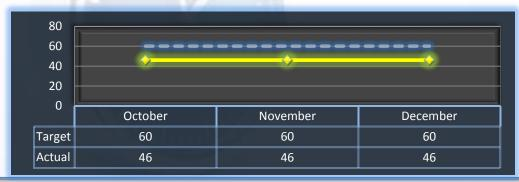


Intake & Investigation

Average cycle time from complaint receipt to closure of the investigation process. Does <u>not</u> include cases sent to the Attorney General or other forms of formal discipline.

Target: 60 Days

Q2 Average: 46 Days

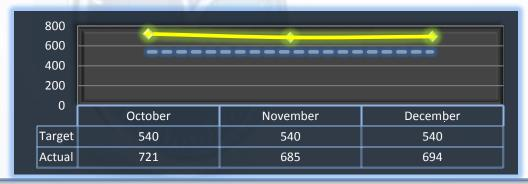


Formal Discipline

Average number of days to complete the entire enforcement process for cases resulting in formal discipline (Includes intake and investigation by the Bureau and prosecution by the AG).

Target: 540 Days

Q2 Average: 700 Days

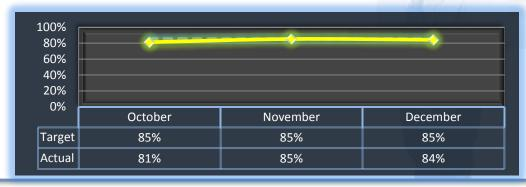


Consumer Satisfaction

Percentage of consumer survey responses indicating satisfaction with the complaint process.

Target: 85%

Q2 Average: 83%



Probation Intake Average number of days from monitor assignment, to the date the monitor makes first contact with the probationer. **Target: 10 Days** Q2 Average: 4 Days 10 8 6 2 October November December 10 10 10 Target Actual 4 4

Probation Violation Response

Average number of days from the date a violation of probation is reported, to the date the assigned monitor initiates appropriate action.

Target: 10 Days

Q2 Average: 20 Days

