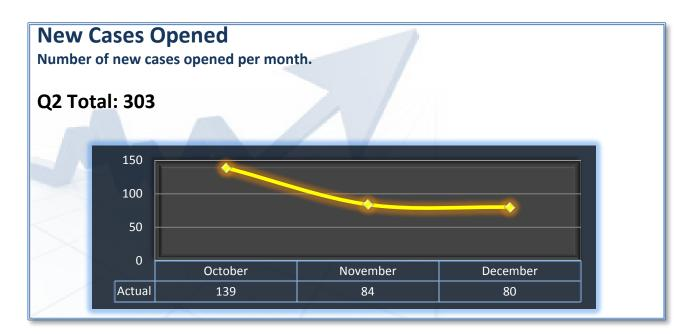
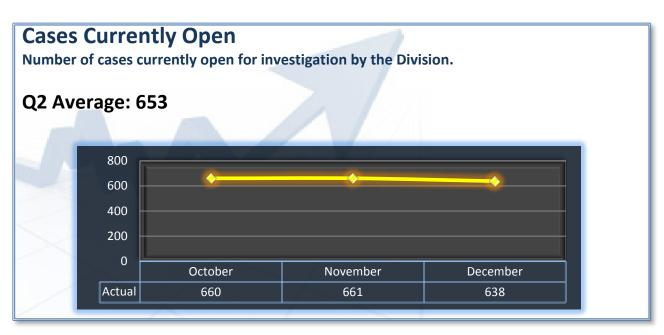
Department of Consumer Affairs Division of Investigation

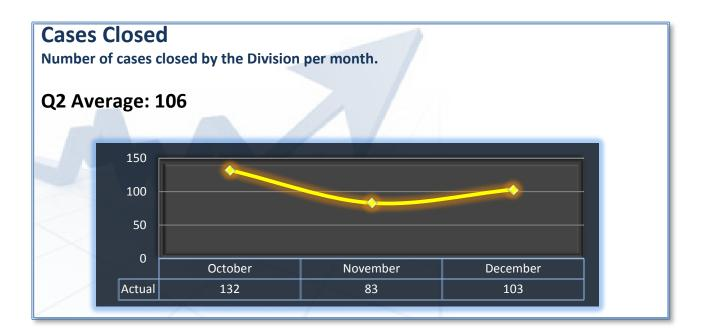
Performance Measures

Q2 Report (October - December 2012)

To ensure stakeholders can review the Department's progress in meeting its customer service goals and targets, we have developed a transparent system of performance measurement. These measures will be posted publicly on a quarterly basis.







Average Case Cycle Time Average number of days to close cases. Cycle time is calculated from date of receipt, to date of closure by the Division. **Target: 180 Days** Q2 Average: 197 Days 250 200 150 100 50 0 October November December Target 180 180 180 Actual 167 201 223