Bureau for Private Postsecondary Education

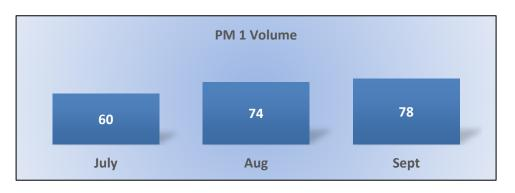
Enforcement Performance Measures

Q1 Report (July - September 2016)

To ensure stakeholders can review the Board's progress toward meeting its enforcement goals and targets, we have developed a transparent system of performance measurement. These measures will be posted publicly on a quarterly basis.

PM1 | Volume

Number of complaints and convictions received.

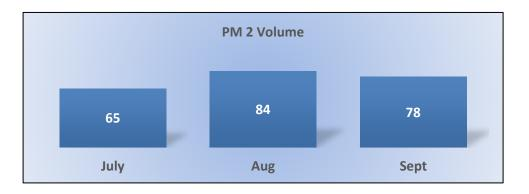


Total Received: 212 | Monthly Average: 71

Complaints: 193 | Convictions: 0

PM2 | Intake - Volume

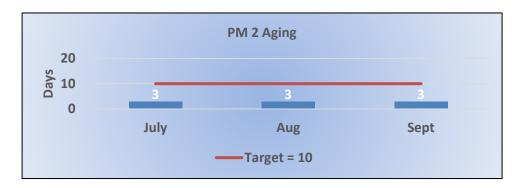
Number of complaints closed or assigned to an investigator.



Total: 227 | Monthly Average: 76

PM2 | Intake – Cycle Time

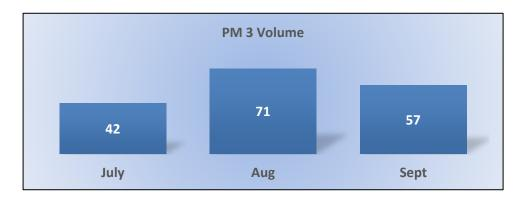
Average number of days from complaint receipt, to the date the complaint was closed or assigned to an investigator.



Target Average: 10 Days | Actual Average: 3 Days

PM3 | Investigations – Volume

Number of investigations closed (not including cases transmitted to the Attorney General).

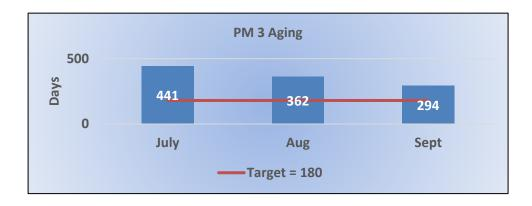


Total: 170 | **Monthly Average:** 57

PM3 | Investigations - Cycle Time

Average number of days to complete the entire enforcement process for cases not transmitted to the Attorney General.

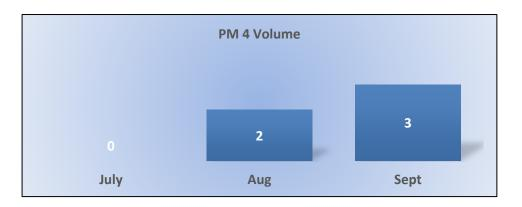
(Includes intake and investigation)



Target Average: 180 Days | Actual Average: 359 Days

PM4 | Formal Discipline - Volume

Cases closed, of those transmitted to the Attorney General.



Total: 5

PM4 | Formal Discipline – Cycle Time

Average number of days to complete the entire enforcement process for cases transmitted to the Attorney General. (Includes intake, investigation, and case outcome.)



Target Average: 540 Days | Actual Average: 1,413 Days

PM7 | Probation Intake - Volume

Number of new probation cases.

No new probationers were assigned for monitoring this quarter.

PM7 | Probation Intake - Cycle Time

Average number of days from monitor assignment, to the date the monitor makes first contact with the probationer.

No new probationers were assigned for monitoring this quarter.

PM8 | Probation Violation Response - Volume

Number of probation violation cases.

The Bureau did not have any probation violations this quarter.

PM8 | Probation Violation Response – Cycle Time

Average number of days from the date a violation of probation is reported, to the date the assigned monitor initiates appropriate action.

The Bureau did not have any probation violations this quarter.