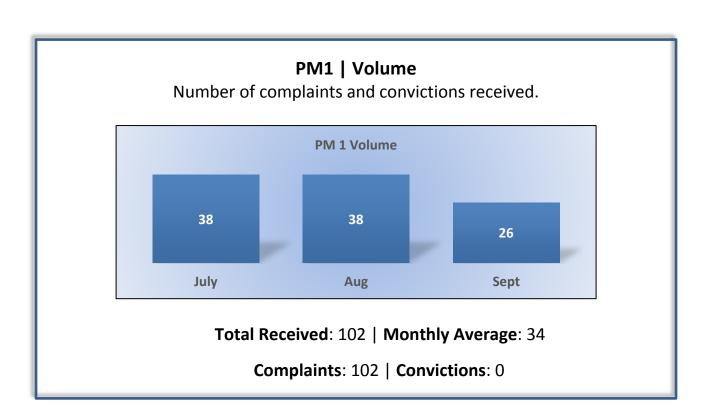
Department of Consumer Affairs

Bureau of Real Estate Appraisers

Enforcement Performance Measures

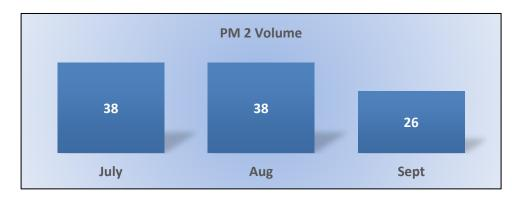
Q1 Report (July - September 2016)

To ensure stakeholders can review the Board's progress toward meeting its enforcement goals and targets, we have developed a transparent system of performance measurement. These measures will be posted publicly on a quarterly basis.



PM2 | Intake - Volume

Number of complaints closed or assigned to an investigator.



Total: 102 | Monthly Average: 34

PM2 | Intake – Cycle Time

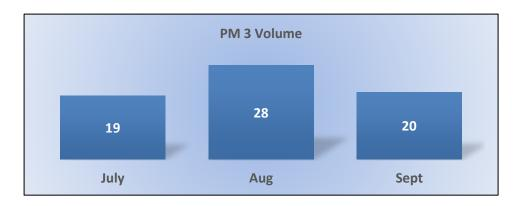
Average number of days from complaint receipt, to the date the complaint was closed or assigned to an investigator.



Target Average: 10 Days | Actual Average: 1 Day

PM3 | Investigations - Volume

Number of investigations closed (not including cases transmitted to the Attorney General).

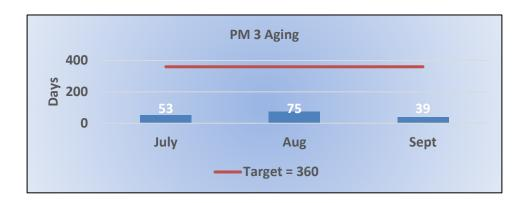


Total: 67 | **Monthly Average:** 22

PM3 | Investigations – Cycle Time

Average number of days to complete the entire enforcement process for cases not transmitted to the Attorney General.

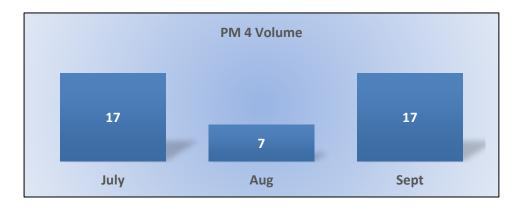
(Includes intake and investigation)



Target Average: 360 Days | **Actual Average:** 58 Days

PM4 | Formal Discipline -- Volume

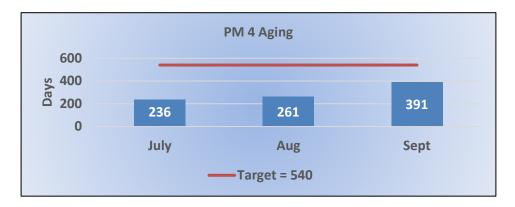
Cases closed, of those transmitted to the Attorney General.



Total: 41 | Monthly Average: 14

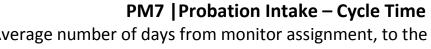
PM4 | Formal Discipline - Cycle Time

Average number of days to complete the entire enforcement process for cases transmitted to the Attorney General. (Includes intake, investigation, and case outcome.)

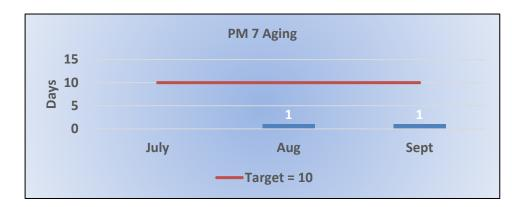


Target Average: 540 Days | **Actual Average:** 305 Days

PM7 | Probation Intake - Volume Number of new probation cases. **PM 7 Volume** 3 1 July Aug Sept Total: 4



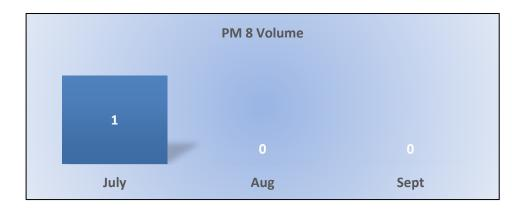
Average number of days from monitor assignment, to the date the monitor makes first contact with the probationer.



Target Average: 10 Days | Actual Average: 1 Day

PM8 | Probation Violation Response - Volume

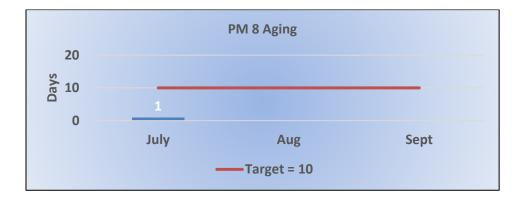
Number of probation violation cases.



Total: 1

PM8 | Probation Violation Response – Cycle Time

Average number of days from the date a violation of probation is reported, to the date the assigned monitor initiates appropriate action.



Target Average: 10 Days | Actual Average: 1 Day