Department of Consumer Affairs

Bureau for Private Post Secondary Education

Enforcement Performance Measures

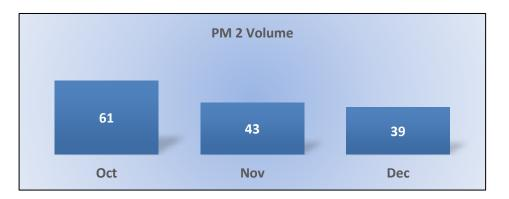
Q2 Report (October - December 2017)

To ensure stakeholders can review the Board's progress toward meeting its enforcement goals and targets, we have developed a transparent system of performance measurement. These measures will be posted publicly on a quarterly basis.

PM1 | Volume Number of complaints and convictions received. PM 1 Volume 73 62 50 Oct Nov Dec Total Received: 185 | Monthly Average: 62 Complaints: 185 | Convictions: 0



Number of complaints closed or assigned to an investigator.



Total: 143 | Monthly Average: 48

PM2 | Intake – Cycle Time

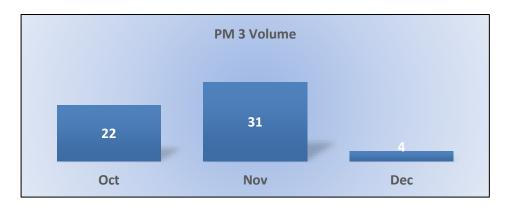
Average number of days from complaint receipt, to the date the complaint was closed or assigned to an investigator.



Target Average: 10 Days | **Actual Average:** 3 Days

PM3 | Investigations - Volume

Number of investigations closed (not including cases transmitted to the Attorney General).

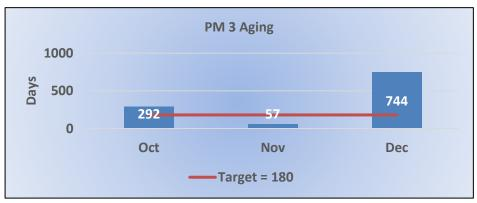


Total: 57 | **Monthly Average:** 19

PM3 | Investigations - Cycle Time

Average number of days to complete the entire enforcement process for cases not transmitted to the Attorney General.

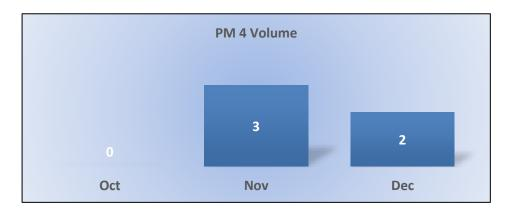
(Includes intake and investigation)



Target Average: 180 Days | Actual Average: 484 Days

PM4 | Formal Discipline -- Volume

Cases closed, of those transmitted to the Attorney General.

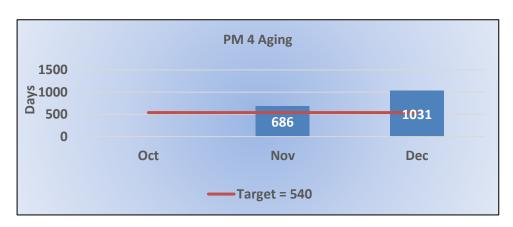


Total: 5 | **Monthly Average:** 2

PM4 | Formal Discipline - Cycle Time

Average number of days to complete the entire enforcement process for cases transmitted to the Attorney General.

(Includes intake, investigation, and transmittal outcome)



Target Average: 540 Days | Actual Average: 824 Days

PM7 | Probation Intake - Volume Number of new probation cases. No new probationers were assigned for monitoring this quarter. PM7 | Probation Intake - Cycle Time Average number of days from monitor assignment, to the date the monitor makes first contact with the probationer. No new probationers were assigned for monitoring this quarter.

PM8 Probation Violation Response – Volume Number of probation violation cases.
The Bureau did not have any probation violations this quarter.
PM8 Probation Violation Response – Cycle Time Average number of days from the date a violation of probation is reported, to the date the assigned monitor initiates appropriate action.

The Bureau did not have any probation violations this quarter.